Page 1 of 5





QUICK ENROLL A STUDENT: OTHER LINKS

This instruction guide will highlight other pertinent links on the Quick Enroll a Student page.

NAVIGATION

Use the following navigation to navigate to the Quick Enroll a Student Page:

- 1. Click the NavBar icon
- 2. Click Main Menu
- 3. Click Student Information System
- 4. Click Records and Enrollment
- 5. Click Enroll Students
- 6. Click Quick Enroll a Student
- 7. Click Add New Value

PROCESS

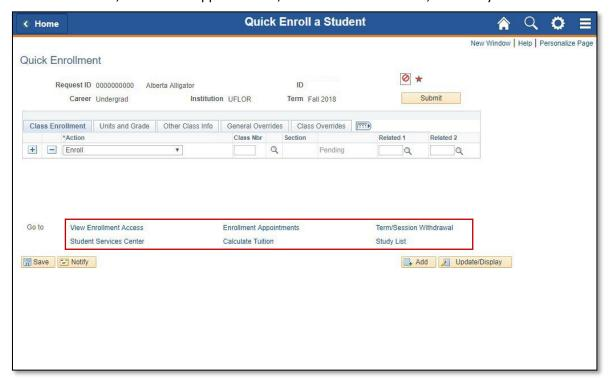
Use the following steps to view other registration-related links for a student:



- Enter the student's **UFID** 1.
- 2. **Enter the Academic Career**
- 3. Enter the Term
- Click the Add button 4.

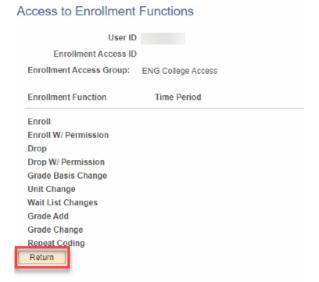


5. Notice there are several links at the bottom of the page. In this instruction guide we will review View Enrollment Access, Enrollment Appointments, Student Services Center, and Study List.



VIEW ENROLLMENT ACCESS

- 1. Click the View Enrollment Access link
- 2. Here, you can view your enrollment access
- 3. Click the **Return** button to return to the Quick Enroll a Student page

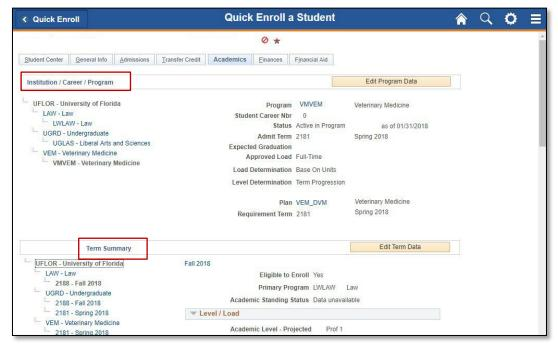


Page 3 of 5

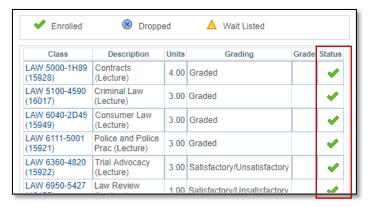


STUDENT SERVICES CENTER

- 1. Click the Student Services Center link
- 2. On the Academics tab you can view the student's Student Program/Plan summary and the Term Summary



3. The courses a student is registered for will have a green check mark next to them




4. Scroll down to view more information

Page 4 of 5





5. Here you can see the total number of units a student is currently taking. They will show as In Progress until a grade is entered.



6. Click the Quick Enrollment link to return to the Quick Enroll a Student page

ENROLLMENT APPOINTMENTS

- 1. Click the Enrollment Appointments link
- 2. Here, you can see the Students Enrollment Appointments



3. Click the Quick Enroll button at the top left of the screen to return to the search page

Page 5 of 5





STUDY LIST

- 1. Click the Study List link
- 2. Here, you can view the student's Class Schedule
- 3. Click the Cancel button to return to the Quick Enroll a Student page

